Natural Science and Discovery 2016; 2(3):56-61

ISSN: 2149-6307

DOI: 10.20863/nsd.12774

Investigation of the $Na_2(H_2PO_2)_2$ - $Ba(H_2PO_2)_2$ - H2O Water-Salt Ternary System at Room Temperature

Hasan Erge¹, Hakan Turan¹, Ali Rıza Kul¹

Abstract

Objective: In this study, the solubility, density, conductivity and phase equilibria of the Na₂(H₂PO₂)₂-

 $Ba(H_2PO_2)_2$ - H_2O ternary system located in the structure of the Na⁺, Ba^{2+} , $(H_2PO_2)^-//H_2O$ quaternary reciprocal water-salt system were investigated using physicochemical analysis methods.

Material and Methods: Riedel-de Haen and Merck salts were used to investigate the solubility and phase equilibria of the Na2(H2PO2)2 -Ba(H2PO2)2-H2O ternary water–salt system at room temperature

Results: It was determined that the $Na_2(H_2PO_2)_2$ -Ba $(H_2PO_2)_2$ -H₂O ternary water-salt system belongs to the simple eutonic system type and the compositions corresponding to the eutonic point, expressed as mass %, were 50.73, 0.53 and 48.74 (w/w %) for $Na_2(H_2PO_2)_2$, Ba $(H_2PO_2)_2$ and H₂O, respectively

Keywords: Na₂(H₂PO₂)₂-Ba(H₂PO₂)₂-H₂O Ternary Water-Salt System, Isothermic System, Density, Solubility, Conductivity

Introduction

"Physicochemical analysis", a term introduced by N. S. Kurnakov, based on various properties of a system (solubility, viscosity, density, conductivity, etc.), is one of the research methods used to reveal reciprocal interactions among compounds of the system in question (1)

Gibbs's phase rule, V. F. Alekseyev's reciprocal solubility of fluids (2), and I. F. Schrader's relationship between the melting points of solids, specific melting heats and solubility in fluids (2, 3), along with other studies, have played a major role in the development of the theoretical basis of physicochemical analysis.

To obtain hypophosphites in a simpler and more practical manner compare to physicochemical methods, research in the solubility and phase equilibria of A+, M++ / X-, (H₂PO₂)- // H₂O (A+= Na+, K+, NH₄+, etc.), (M++= Ba++, Mn++, Zn++, Ni++, etc.), and (X- = Cl-, Br -, NO₃-, etc.) quaternary reciprocal water-salt systems carries a certain theoretical and practical importance (4, 3).

By investigating, through physicochemical analysis methods, the ternary, quaternary and quinary systems established for salts which several sea, lake and underground water sources contain, and proceeding from the basis of "Composition-Characteristic" diagrams, the acquisition, recovery and separation of a few valuable chemical substances have been realized (5).

In the present paper, the experimental results obtained at room temperature of the Na2(H2PO2)2 - Ba(H2PO2)2-H2O ternary water-salt system, which takes place within the structure of the Na+, Ba2+/ Cl-, (H2PO2)-//H2O quaternary reciprocal water-salt system, and phase diagrams based on those results are shown.

Material and Methods

Riedel-de Haen and Merck salts were used to investigate the solubility and phase equilibria of the $Na_2(H_2PO_2)_2$ -Ba $(H_2PO_2)_2$ -H₂O ternary water-salt system at room temperature. The Ba $(H_2PO_2)_2$ salt was obtained purely through the below reaction and crystallized twice (6).



Received: 18-08-2016 Accepted 28-10-2016 Available Online: 15-11-2016

¹ Yuzuncu Yil University, Faculty of Arts and Sciences, Dept of Chemistry, Van, TR

^{*} Corresponding Author: Hakan Turan E-mail: hakan_kimya@hotmail.com

$2H_3PO_2 + BaCO_3 Ba(H_2PO_2)_2 + H_2O + CO_2 \uparrow$

The process of investigating the solubility and phases in a state of equilibrium in this ternary system was carried out using a special lens inserted into an electric thermostat. Analysis of the liquid phase was performed by determining the Ba^{++} , Na^+ , $(H_2PO_2)^$ ions found in solution. Of these ions, the Ba^{++} ion was analyzed using complexometry (as well as the gravimetric method), while the $(H_2PO_2)^-$ ion was determined using the spectrophotometric method (7).

Determination of the system's solid phase composition was carried out using Schreinemaker's dry residue method (8).

Results

During investigation of the solubility, density, conductivity and phase equilibria of the Na₂(H₂PO₂)₂-Ba(H₂PO₂)₂-H₂O ternary water–salt system at room temperature, 10 experimental data points per Ba(H₂PO₂)₂-H₂O were determined until reaching the eutonic point in the direction of Na₂(H₂PO₂)₂, and 3 data points per Na₂(H₂PO₂)₂ - H₂O were determined until the eutonic point was reached in the direction of Ba(H₂PO₂)₂.

The experimental results obtained, relating to the compositions of the system's liquid phase and solid phase at equilibrium, are given in Table 1.

Table 1. The solubility of $Na_2(H_2PO_2)_2$ -Ba $(H_2PO_2)_2$ -H₂O ternary water-salt system and composition of the solid phases at equilibrium, at room temperature.

	Liquid Phase (Mass %)			Solid Residue (Mass %)		Composition of Solid Phase	
No	NaH ₂ PO ₂	Ba(H ₂ PO ₂) ₂	H ₂ O	NaH ₂ PO ₂	Ba(H ₂ PO ₂) ₂		
1	51.96	0.00	48.04	100.00	0.00	NaH ₂ PO ₂ H ₂ O	
2	51.07	0.32	48.61	73.24	0.26	NaH ₂ PO ₂ H ₂ O	
3	50.73	0.53	48.74	67.17	16.32	NaH_2PO_2 , $H_2O + Ba(H_2PO_2)_2$, H_2O	
4	50.73	0.53	48.74	48.31	28.62	NaH_2PO_2 , $H_2O + Ba(H_2PO_2)_2$, H_2O	
5	48.61	1.08	50.31	11.26	70.90	$Ba(H_2PO_2)_2.H_2O$	
6	38.92	1.49	59.59	9.47	72.53	$Ba(H_2PO_2)_2.H_2O$	
7	33.49	1.60	64.91	6.47	74.53	$Ba(H_2PO_2)_2.H_2O$	
8	24.43	3.03	72.54	4.41	76.09	$Ba(H_2PO_2)_2.H_2O$	
9	21.97	3.25	74.78	3.50	77.80	$Ba(H_2PO_2)_2.H_2O$	
10	10.71	7.36	81.93	2.06	79.04	$Ba(H_2PO_2)_2.H_2O$	
11	6.87	10.17	2.96	0.80	81.80	$Ba(H_2PO_2)_2.H_2O$	
12	4.17	12.20	83.63	0.50	82.20	$Ba(H_2PO_2)_2.H_2O$	
13	0.00	16.23	83.77	0.00	100.00	$Ba(H_2PO_2)_2.H_2O$	

Table 2. Composition and change in solubility, density and conductivity of $Na_2(H_2PO_2)_2$ -Ba $(H_2PO_2)_2$ -H₂O ternary water-salt system at room temperature.

	Liqu	id Phase (Mass '	%)	In 100 Mol Salt Mixture		H ₂ O Mol Count versus 100 Mol Salt	Density (kg.m ⁻³)	Conductivity (mS.cm ⁻¹)
No	NaH ₂ PO ₂	Ba(H ₂ PO ₂) ₂	H ₂ O	NaH ₂ PO ₂	Ba(H ₂ PO ₂) ₂			
1	51.96	0.00	48.04	100.00	0.00	904	1394	6480
2	51.07	0.32	48.61	99.58	0.42	927	1390	6360
3	50.73	0.53	48.74	99.31	0.69	933	1385	5960
4	50.73	0.53	8.74	99.31	0.69	933	1385	5960
5	48.61	1.08	50.31	98.55	1.45	997	1384	5900
6	38.92	1.49	59.59	97.53	2.47	1460	1383	5880
7	33.49	1.60	64.91	96.94	3.06	1837	1381	5860
8	24.43	3.03	72.54	92.44	7.56	2684	1380	5850
9	21.97	3.25	74.78	91.11	8.89	3032	1378	5810
10	10.71	7.36	81.93	68.82	31.18	5148	1360	5220
11	6.87	10.17	82.96	50.61	49.39	5976	1341	4400
12	4.17	12.20	83.63	34.14	65.86	6696	1316	3600
13	0.00	16.23	83.77	0.00	100.00	7656	1255	935

Based on the data given in Table 1, a phase diagram was constructed for the NaH_2PO_2 -Ba $(H_2PO_2)_2$ -H₂O ternary water-salt system using the Rozeboum method.

The results of the mathematical calculations as mol %, based on the composition of the NaH_2PO_2 -Ba(H_2PO_2)_2-H_2O ternary water-salt system expressed as mass %, are shown in Table 3.

	Liquid P	hase (Mass %)		In 100 Mol Salt Mixture		H ₂ O Mol Count versus 100 Mol Salt
No	NaH ₂ PO ₂	Ba(H ₂ PO ₂) ₂	H ₂ O	NaH ₂ PO ₂	Ba(H ₂ PO ₂) ₂	
1	51.96	0.00	48.04	100.00	0.00	904
2	51.07	0.32	48.61	99.58	0.42	927
3	50.73	0.53	48.74	99.31	0.69	933
4	50.73	0.53	48.74	99.31	0.69	933
5	48.61	1.08	50.31	98.55	1.45	997
6	38.92	1.49	59.59	97.53	2.47	1460
7	33.49	1.60	64.91	96.94	3.06	1837
8	24.43	3.03	72.54	92.44	7.56	2684
9	21.97	3.25	74.78	91.11	8.89	3032
10	10.71	7.36	81.93	68.82	31.18	5148
11	6.87	10.17	82.96	50.61	49.39	5976
12	4.17	12.20	83.63	34.14	65.86	6696
13	0.00	16.23	83.77	0.00	100.00	7656

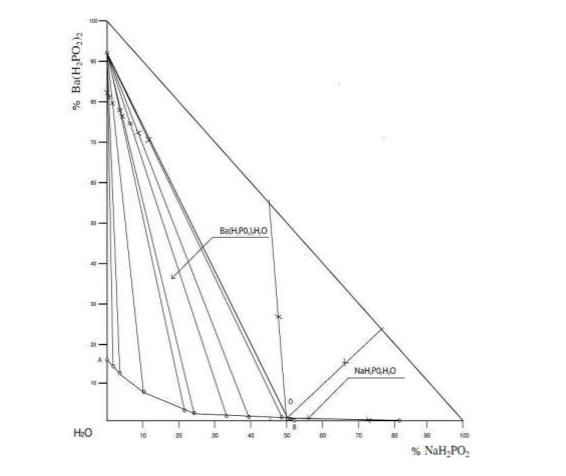


Figure 1. Solubility and phase equilibria diagram of NaH_2PO_2 -Ba $(H_2PO_2)_2$ -H₂O ternary water-salt system at room temperature (the Rozeboum method).

75

d sam!


1440

1320

1200

1240

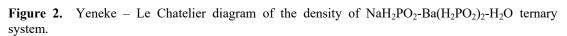
NaH₂PO₂



25 78

Ba(H2PO2)2 -

1240



(5 mol)

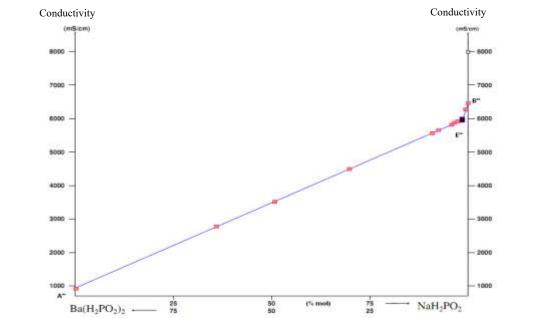
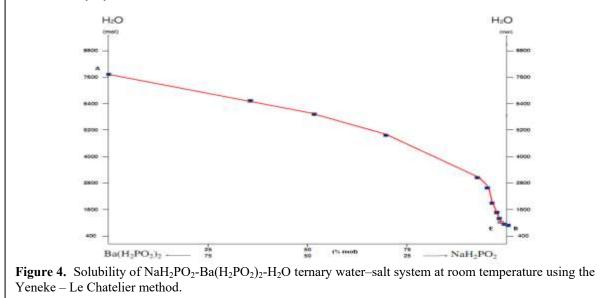
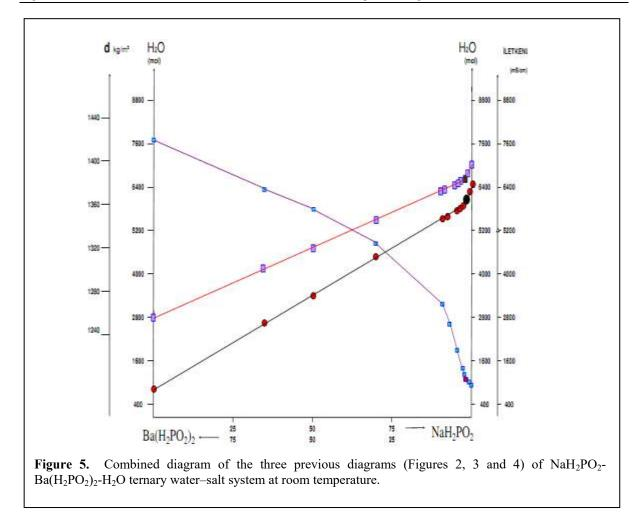


Figure 3. Yeneke – Le Chatelier diagram of the conductivity of NaH₂PO₂-Ba(H₂PO₂)₂-H₂O ternary system.





Conclusion

According to the experimental results obtained from the NaH2PO2-Ba(H2PO2)2-H2O ternary water-salt system (Tables 1-3 and Figures 1-5), it was determined that the system belongs to the simple eutonic type.

The composition, expressed as mass %, of the eutonic point of the system investigated was found to be 50.73 for NaH2PO2, 0.53 for Ba(H2PO2)2, and 48.74 for H2O. NaH2PO2.H2O and Ba(H2PO2)2.H2O crystal hydrate were found to be in equilibrium with the liquid phase of the system at the eutonic point.

As seen in Table 1 and Figure 1, examination of the NaH2PO2.-Ba(H2PO2)2-H2O ternary system at room temperature shows that, when moving towards the Ba(H2PO2)2 corner of the triangle along the NaH2PO2-H2O curve, the reciprocal solubility of the NaH2PO2 salt decreased from 51.96% (the solubility of NaH2PO2 salt in pure water) to 50.73% (the solubility of NaH2PO2 salt at the eutonic point) under the influence of the Ba(H2PO2)2 salt added to the solution.

According to calculations from studying the NaH2PO2.-Ba(H2PO2)2-H2O ternary system at room temperature, when approaching the NaH2PO2 corner of the triangle along the Ba(H2PO2)2-H2O curve, the reciprocal solubility of the Ba(H2PO2)2 salt was

reduced from 16.23% (the solubility of Ba(H2PO2)2 salt in pure water) to 0.53% (the solubility of Ba(H2PO2)2 salt at the eutonic point) due to the influence of the NaH2PO2 salt added to the solution. In this case, it can be concluded that each salt reduced the other's solubilities at room temperature.

In studying of the NaH2PO2-Ba(H2PO2)2-H2O ternary system at room temperature it was found that, when moving in the direction of the Ba(H2PO2)2 corner of the triangle along the NaH2PO2 –H2O curve, the density of the liquid phase decreased from 1394 kg/m3 (the density of the saturated solution of the NaH2PO2 salt) to 1385 kg/m3 (the density of the liquid phase of the system at the eutonic point) with the addition of the Ba(H2PO2)2 salt to the system.

Study of the NaH2PO2-Ba(H2PO2)2-H2O ternary system at room temperature determined that,

proceeding along the Ba(H2PO2)2-H2O curve in the direction of the NaH2PO2 corner of the triangle, the density of the liquid phase increased from 1255 kg/m3 (the density of the saturated solution of the Ba(H₂PO₂)₂ salt) to 1385 kg/m3 (the density of the liquid phase of the system at the eutonic point) with the addition of the NaH₂PO₂ salt to the system.

At room temperature, the fact that the value of the density of the liquid phase of the NaH_2PO_2 -

 $Ba(H_2PO_2)_2$ -H₂O ternary system at the eutonic point is lower than the density of the saturated solution of the NaH₂PO₂ salt in pure water is related to the total salt content (NaH₂PO₂+Ba(H₂PO₂)₂) (which was dissolved at the eutonic point) of the system being less.

The experimental results obtained by investigating the conductivity of the liquid phase of the NaH2PO2-Ba(H2PO2)2-H2O ternary system at room temperature are shown in Table 2, and a diagram of the change in conductivity associated with the Ba(H2PO2)2 composition is shown in Figure 3.

Study of the NaH2PO2-Ba(H2PO2)2-H2O ternary water-salt system at room temperature showed that, advancing toward the Ba(H2PO2)2 corner of the triangle along the NaH2PO2- H2O curve, the conductivity of the liquid phase decreased from 6480 mS/cm (the conductivity of the saturated solution of the NaH2PO2 salt) to 5960 mS/cm (the conductivity of the liquid phase of the system at the eutonic point) with the addition of the Ba(H2PO2)2 salt to the system.

Study of the NaH2PO2-Ba(H2PO2)2-H2O ternary water–salt system at room temperature determined that, moving in the direction of the NaH2PO2 corner of the triangle along the Ba(H2PO2)2-H2O curve, the conductivity of the liquid phase increased from 935 mS/cm (the conductivity of the saturated solution of the Ba(H2PO2)2 salt) to 5960 mS/cm (the conductivity of the liquid phase of the system at the eutonic point) with the addition of the NaH2PO2 salt to the system.

In conclusion, in using physicochemical methods to research the NaH2PO2-Ba(H2PO2)2-H2O ternary water–salt system, it is critical that the analytical methods applied in the analysis of the compositions of the liquid and solid phases, as well as in other experimental work, and other be carried out as accurately as possible so that the results obtained are accepted as sound and trustworthy to a high degree (Figure 5).

Conflict of interest: The authors declare they have no potential conflicts of interest with respect to the research, authorship, and/or publication of this article, and declare study has ethical permissions if required.

Acknowledgement: Contribution of authors; HE, HT: Concept and design, HT: Data Analaysis, ARK: Statistical analysis, HT: Writing, HE, HT and ARK: Editing

References

- Özdek U. 2009. NaCl-Ba(H2PO2)2-H2O Üçlü Su-Tuz Sisteminin Oda Sıcaklığında İzotermik Yöntemle Çözünürlüğünün ve Faz Dengelerinin Araştırılması (unpublished master's thesis). YYÜ, Fen Bilimleri Enstitüsü, Van.
- Alişoğlu V. 1973. Potasyum ve Manganın Bromür ve Sülfatlarını İhtiva Eden Karşılıklı Su-Tuz Sisteminin Fizikokimyasal Araştırılması (doctoral thesis). Bakü.
- Erge H, Adıgüzel V, Alişoğlu V. Study of the solubility İn Na-Ba-Cl-H2O, Na-Ba-H2PO2-H2O, Na-Cl-H2PO2-H2O, and Ba-Cl-H2PO2-H2O ternaries, and İn Na+, Ba2+/Cl-, (H2PO2)-//H2O reciprocal quaternary system at 0 °C. Elsevier. 2013; 344:13-18.
- Aliev VA, Velieva SM, 1985. Sodium chloride manganesehypophosphate-water system at 20-degrees-c. Zr. Neorg. Khim. 1985; 30:798-800.
- Adıgüzel V, Erge H, Alişoğlu V, Necefoğlu H. Study of the solubility, viscosity and density in Na+, Zn2+/Cl H2O, Na+ Zn2+ (H2PO2) H2O, Na+, Cl/(H2PO2) H2O, and Zn2+, Cl/(H2PO2) H2O ternary systems, and in Na+, Zn2+/Cl, (H2PO2) //H2O reciprocal quaternary system at 273.15 K. Elsevier. 2014; 75:35–44.
- Erge H, Adıgüzel V, Kul AR, Karatay O, Yenigün A. BaCl2- Ba(H2PO2)2- H2O üçlü sisteminin 00C ve +250C'de çözünürlüğünün ve faz dengelerinin araştırılması. 25. Ulusal Kimya Kongresi, 27 Haziran-2 Temmuz 2011, Erzurum, Türkiye.
- Gülensoy H. Kompleksometrinin esasları ve kompleksometrik titrasyonlar kitabı, Türkiye Kimya Derneği Yayınları. 2003; 255: 126-131.
- Erge H, Adıgüzel V, Kul AR, Alişoğlu V. Na2Cl2/BaCl2/ Ba(H2PO2)2/ H2O sisteminin fizikokimyasal analizi. Kafkas Üniversitesi Fen Bilimleri Enstitüsü Dergisi. 2008; 1: 33-36.

Copyright © 2016 The Author(s); This is an open-access article distributed under the terms of the Creative Commons Attribution License (http://creativecommons.org/licenses/by/4.0), which permits unrestricted use, distribution, and reproduction in any medium, provided the original work is properly cited. All Rights reserved by international journal of Natural Science and Discovery